

## Multistage Series MS2,010,06,06,11,11 Thermoelectric Modules

## Innovative **Technology** for a **Connected** World



The MS Series of thermoelectric modules (TEMs) are designed to reach cool down temperatures that are not achievable with single stage TEMs.

This product line is available in numerous heat pumping capacities, geometric shapes and temperature differentials. Assembled with Bismuth Telluride semiconductor material and thermally conductive Aluminum Oxide ceramics, the MS Series is designed for higher current and lower heat-pumping applications.

### FEATURES **V**ROHS

- High temperature differential
- Precise temperature control
- Reliable solid state operation
- Environmentally friendly
- DC operation
- RoHS compliant

### **APPLICATIONS**

- CCD cameras
- Electron microscope
- Calibration equipment
- Photonics laser systems
- Gas analyzers
- infrared (IR) Sensors
- Guidance Systems

PERFORMANCE	SPECIFICATIONS

Hot Side Temperature (°C)	25
Qmax (Watts)	0.3
Delta Tmax (°C)	92
Imax (Amps)	1.1
Vmax (Volts)	0.9

SUFFIX	THICKNESS (PRIOR TO TINNING)	FLATNESS & PARALLELISM	HOT FACE	COLD FACE	LEAD LENGTH
00	0.173"± 0.008	0.001" / 0.008"	Metallized	Metallized	1.97″
11	0.165"± 0.008"	0.001" / 0.008"	Lapped	Lapped	1.97″
22	0.173"± 0.008	0.001" / 0.008"	Pre-tinned	Pre-tinned	1.97″

## **SEALING OPTION**

SUFFIX	SEALANT	COLOR	TEMP RANGE	DESCRIPTION
RT	RTV	White	-60 to 204 °C	Non-corrosive, silicone adhesive sealant
EP	Ероху	Black	-55 to 150 °C	Low density syntactic foam epoxy encapsulant

## global solutions: local support ...

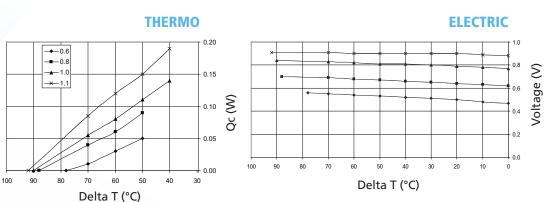
Americas: +1 888.246.9050 Europe: +46.31.420530 Asia: +86.755.2714.1166

clv.customerpos@lairdtech.com www.lairdtech.com

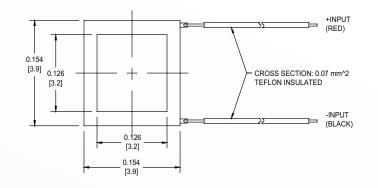


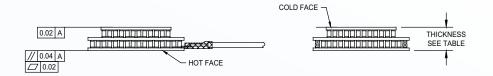
# Multistage Series MS2,010,06,06,11,11 Thermoelectric Modules

## Innovative **Technology** for a **Connected** World



## Performance Curves at $Th = 25^{\circ}C$





Ceramic Material: **100% Alumina Ceramics** Solder Construction: 138°C, Bismuth Tin (BiSn)

### **OPERATING TIPS**

- Max Operating Temperature: 80°C
- Do not exceed Imax or Vmax when operating module
- Reference assembly guidelines for recommended installation
- Solder tinning also available on metallized ceramics

#### THR-DS-MS2,010,06,06,11,11 0609

Any information furtished by Laind Technologies and its agents is believed to be accurate and reliable. Responsibility for the use and application of Laird Technologies materials rests with the end user since Laird Technologies materials or suitability of any Laird Technologies materials or products for any specific or general uses. Laird Technologies shall not be liable for incidental or consequential amages of any kind. All Laird Technologies products are sold pursuant to the Laird Technologies terms and conditions of sale in effect from time to time, a copy of which will be functioned upon request. For further information please visit our website at www.lairdtech.com Alternatively contact: sales@lairdtech.com. Bluetooth\* is a trademark owned by Bluetooth SIG. Inc., USA and licensed to Laird Technologies.

® 2009 All Rights Reserved. Laird Technologies is a registered trademark of Laird Technologies, Inc.