KEY APPLICATIONS A




Electrical

- Electrical panels and wiring
- Fuses and insulators
- Switch gear




HVAC/R

- Ducts, grills and diffusers
- Heating and cooling systems
- Bearing components
- Pipes



Industrial maintenance

- Motors, pumps, bearings and windings
- · Belts and drive shafts
- Steam traps



Automotive

- Brakes
- Condensers
- Wiring, bearings, exhaust systems and manifolds
- Hydraulics, compressors and seals

3 EXCITING MODELS

	VT02	VTO4/ VTO4A
Built-in digital camera	Yes	
Infrared heat map overlay	Yes (five blending modes)	
Image optics system	PyroBlend™ optic	PyroBlend™ Plus optic, 4 x sharper image
Center-point temperature measurement	Yes	
Field of view	20° x 20°	28° x 28°
Battery (8 hours)	4 AA batteries	VTO4: Li-Ion rechargeable; VTO4A: Four (4) AA batteries
Temperature alarms	_	Yes
Temperature range	-10 °C to +250 °C (14 °F to 482 °F)	
Temperature measurement accuracy	± 2 °C or ± 2 %	
Compact, intuitive, and focus free	Yes	
SD card (4 GB included)	Yes –up to 9,999 images	
Professional reporting SmartView® software	Free download from Fluke website. www.fluke.com/ vtsmartview	

Fluke Corporation

PO Box 9090, Everett, WA 98206 U.S.A.

Fluke Europe B.V.

PO Box 1186, 5602 BD Eindhoven, The Netherlands

For more information call:

In the U.S.A. (800) 443-5853 or Fax (425) 446-5116
In Europe/M-East/Africa +31 (0) 40 2675 200 or Fax +31 (0) 40 2675 222
In Canada (800)-36-FLUKE or Fax (905) 890-6866
From other countries +1 (425) 446-5500 or Fax +1 (425) 446-5116
Web access: http://www.fluke.com

©2012-2014 Fluke Corporation. Specifications subject to change without notice. Printed in U.S.A. 3/2014 4286364F EN

Modification of this document is not permitted without written permission from Fluke Corporation.

Visual IR Thermometers

DETECT ISSUES INSTANTLY



A troubleshooting tool with an infrared heat map

SEARCHING

FOR TEMPERATURE ISSUES SPOT BY SPOT?

Traditional IR thermometers are designed for only one purpose — detecting singlespot temperature readings.

If you don't know exactly where to look, you can miss a serious problem or waste valuable time searching.






HOT AND COLD SPOTS CAN'T HIDE ANYMORE

Visual IR thermometers combine the convenience of a point and shoot IR thermometer with the visual insight of an infrared heat map so you can see the complete picture.

DESIGNED TO SEE IT ALL

Every Fluke Visual IR Thermometer has a built-in digital camera with an infrared heat map overlay to instantly identify the exact location of the problem.



Center-point temperature (°C/°F)

Hot and cold markers

Digital image for context

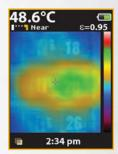
Clearly see that breaker 20 is overloaded and communicate your findings.

48.6°C

Infrared heat map overlay







25 % heat map

50 % heat map

75 % heat map

GET THE PERFECT FIT FOR YOU

- Fits in your pocket
- Fits your budget priced to outfit your entire team
- Fits the way you work get to work as soon as you take it out of the box

